
Types: 450, 451 500, 501, 510, 520 480, 481, 482, 490





Glands and adapter parts

www.depac.at






Table of contents

Туре 450 S	S. 4	1
Туре 451 S	S. 5	5
Туре 500 S	s. e	5
Туре 501 5	S.7	7
Туре 510 S	S. 8	}
Туре 520 S	S. 9)
Туре 480 S	S.1	0
Туре 481 S	S.1	1
Туре 482 5	S.1	2
Туре 490	S.1	3

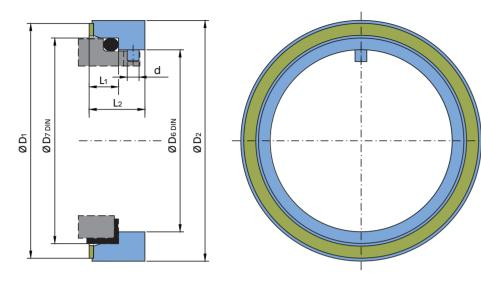
DEPAC glands and adapter parts – one range for every case!

The retainers, also referred as glands, must be selected in accordance with the selected stationary parts of component mechanical seals. DEPAC therefore offers a whole series of glands and adapter parts for the most diverse applications. The parts offered by DEPAC for this are mainly intended for the mounting of DEPAC stationary parts. The possibility to use them with other makes must be checked by means of a precise dimensional comparison.

With cartridge seals having a ¼" NPT connection on the gland, the connection directions for existing supply lines or the space conditions are not always ideal. In this case DEPAC offers the adjustable adapter part type 480 for an improved connection. Some mechanical seals from other manufacturers have no flushing connections. On the other hand, the design of various mechanical seals may mean that no flushing connection can be planned for on the gland. In order to give the customer a flushing option in these cases too, DEPAC offers the flush adapter type 490, which can be inserted between the pump housing and the mechanical seal housing. The special feature of this flush adapter is that it guarantees tangential flushing for both rotation directions of the shaft with a single ¼" NPT connection. DEPAC offers ideal and simple operating condition for mechanical seals with these parts.

Glands and adapter parts

Adapter part Type 450



Adapter type 450

- \cdot To fit stationary part types DS1 and DS4 according to EN 12756 | DIN 24960
- To fit gland type 510

Materials

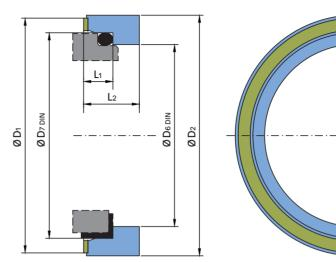
Metal:	1.4571
Flat gasket:	Klingersil® C4300
	Other materials or

00 on request!

Dimension table Ø 18 – 100 mm

Dh6	D1	D2	D6	D7	d	L1	L2
18	44,0	46,0	27,0	33,0	3,0	9,0	18,0
20	46,0	48,0	29,0	35,0	3,0	9,0	18,0
22	51,0	53,0	31,0	37,0	3,0	9,0	18,0
24	51,0	53,0	33,0	39,0	3,0	9,0	18,0
25	51,0	53,0	34,0	40,0	3,0	9,0	18,0
28	54,0	56,0 37,0 43,0 3,0		3,0	9,0	18,0	
30	57,0	59,0	39,0	9,0 45,0 3,		9,0	18,0
32	59,0	61,0	42,0	48,0	3,0	9,0	18,0
33	59,0	61,0	42,0	48,0	3,0	9,0	18,0
35	67,0	69,0	44,0	50,0	3,0	9,0	18,0
38	67,0	69,0	49,0	56,0	4,0	10,0	19,0
40	70,0	72,0	51,0	58,0	4,0	10,0	19,0
43	76,0	78,0	54,0	61,0	4,0	10,0	19,0
45	76,0	78,0	56,0	63,0	4,0	10,0	19,0

Dh6	D1	D2	D6	D7	d	L1	L2
48	80,0	82,0	59,0	66,0	4,0	10,0	19,0
50	80,0	82,0	62,0	70,0	4,0	10,5	19,5
53	92,0	94,0	65,0	73,0	4,0	10,5	19,5
55	92,0	94,0	67,0	75,0	4,0	10,5	19,5
60	96,0	98,0	72,0	80,0	4,0	10,5	19,5
63	96,0	98,0	75,0	83,0	4,0	10,5	19,5
65	102,0	104,0	77,0	85,0	4,0	10,5	19,5
70	105,0	107,0	83,0	92,0	4,0	11,5	20,5
75	112,0	114,0	88,0	97,0	4,0	11,5	20,5
80	122,0	124,0	95,0	105,0	4,0	12,0	21,0
85	122,0	124,0	100,0	110,0	4,0	12,0	21,0
90	128,0	130,0	105,0	115,0	4,0	12,0	21,0
95	131,0	133,0	110,0	120,0	4,0	12,0	21,0
100	141,0	143,0	115,0	125,0	4,0	12,0	21,0



Adapter type 451

- \cdot To fit stationary part types DS2, DS3 and DS4 according to EN 12756 | DIN 24960
- To fit gland type 510

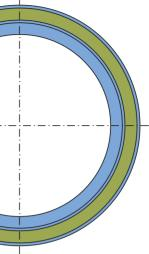
Materials

Metal:	1.4571
Flat gasket:	Klingersil® C4300
	Other materials on request!

Dimension table Ø 18 – 100 mm

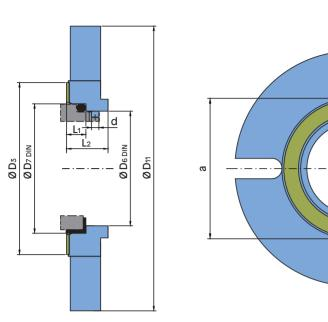
Dh6	D1	D2	D6	D7	Ц	L2
18	44,0	46,0	27,0	33,0	9,0	18,0
20	46,0	48,0	29,0	35,0	9,0	18,0
22	51,0	53,0	31,0	37,0	9,0	18,0
24	51,0	53,0	33,0	39,0	9,0	18,0
25	51,0	53,0	34,0	40,0	9,0	18,0
28	54,0	56,0	37,0	43,0	9,0	18,0
30	57,0	59,0	39,0	45,0	9,0	18,0
32	59,0	61,0	42,0	48,0	9,0	18,0
33	59,0	61,0	42,0	48,0	9,0	18,0
35	67,0	69,0	44,0	50,0	9,0	18,0
38	67,0	69,0	49,0	56,0	10,0	19,0
40	70,0	72,0	51,0	58,0	10,0	19,0
43	76,0	78,0	54,0	61,0	10,0	19,0
45	76,0	78,0	56,0	63,0	10,0	19,0

Adapter part Type 451



Dh6	D1	D2	D6	D7	Ľ	L2	
48	80,0	82,0	59,0	66,0	10,0	19,0	
50	80,0	82,0	62,0	70,0	10,5	19,5	
53	92,0	94,0	65,0	73,0	10,5	19,5	
55	92,0	94,0	67,0	75,0	10,5	19,5	
60	96,0	98,0	72,0	80,0	10,5	19,5	
63	96,0	98,0	75,0	83,0	10,5	19,5	
65	102,0	104,0	77,0	85,0	10,5	19,5	
70	105,0	107,0	83,0	92,0	11,5	20,5	
75	112,0	114,0	88,0	97,0	11,5	20,5	
80	122,0	124,0	95,0	105,0	12,0	21,0	
85	122,0	124,0	100,0	110,0	12,0	21,0	
90	128,0	130,0	105,0	115,0	12,0	21,0	
95	131,0	133,0	110,0	120,0	12,0	21,0	
100	141,0	143,0	115,0	125,0	12,0	21,0	

Gland Type 500



Gland type 500

 \cdot To fit stationary part types DS1 and DS4 according to EN 12756 | DIN 24960

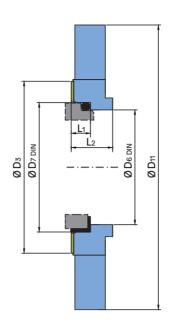
Materials

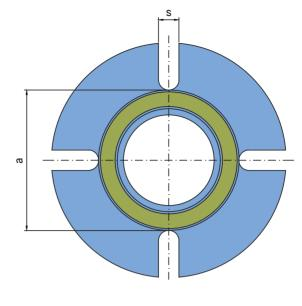
Metal:	1.4571
Flat gasket:	Klingersil® C4300
	Other materials on request!

Dimension table Ø 18 – 100 mm

Dh6	D3	D11	D6	D7	d	и	L2	а	s
18	53,0	100,0	27,0	33,0	3,0	9,0	19,5	55,0	12,5
20	53,0	100,0	29,0	35,0	3,0	9,0	19,5	55,0	12,5
22	53,0	100,0	31,0	37,0	3,0	9,0	19,5	55,0	12,5
24	58,0	105,0	33,0	39,0	3,0	9,0	19,5	60,0	12,5
25	58,0	105,0	34,0	40,0	3,0	9,0	19,5	60,0	12,5
28	61,0	110,0	37,0	43,0	3,0	9,0	19,5	63,0	12,5
30	61,0	110,0	39,0	45,0	3,0	9,0	19,5	63,0	12,5
32	66,0	120,0	42,0	48,0	3,0	9,0	19,5	68,0	12,5
33	66,0	120,0	42,0	48,0	3,0	9,0	19,5	68,0	12,5
35	66,0	120,0	44,0	50,0	3,0	9,0	19,5	68,0	12,5
38	78,0	130,0	49,0	56,0	4,0	10,0	20,5	80,0	14,7
40	78,0	130,0	51,0	58,0	4,0	10,0	20,5	80,0	14,7
43	80,0	140,0	54,0	61,0	4,0	10,0	20,5	82,0	14,7
45	80,0	140,0	56,0	63,0	4,0	10,0	20,5	82,0	14,7

Dh6	D3	D11	D6	D7	d	и	L2	а	S
48	86,0	150,0	59,0	66,0	4,0	10,0	20,5	88,0	14,7
50	86,0	150,0	62,0	70,0	4,0	10,5	21,0	88,0	14,7
53	94,0	160,0	65,0	73,0	4,0	10,5	21,0	96,0	14,7
55	94,0	160,0	67,0	75,0	4,0	10,5	21,0	96,0	14,7
60	94,0	160,0	72,0	80,0	4,0	10,5	21,0	96,0	14,7
63	108,0	170,0	75,0	83,0	4,0	10,5	21,0	110,0	17,5
65	108,0	170,0	77,0	0 85,0 4,0 10,5		21,0	110,0	17,5	
70	108,0	170,0	83,0	92,0	4,0	11,5	22,0	110,0	17,5
75	120,0	180,0	88,0	97,0	4,0	11,5	22,0	122,0	17,5
80	128,0	200,0	95,0	105,0	4,0	12,0	22,5	130,0	17,5
85	128,0	200,0	100,0	110,0	4,0	12,0	22,5	130,0	17,5
90	140,0	210,0	105,0	115,0	4,0	12,0	22,5	142,0	21,5
95	140,0	210,0	110,0	120,0	4,0	12,0	22,5	142,0	21,5
100	150,0	220,0	115,0	125,0	4,0	12,0	22,5	142,0	21,5





Gland type 501

 \cdot To fit stationary part types DS2, DS3 and DS4 according to EN 12756 | DIN 24960

Materials

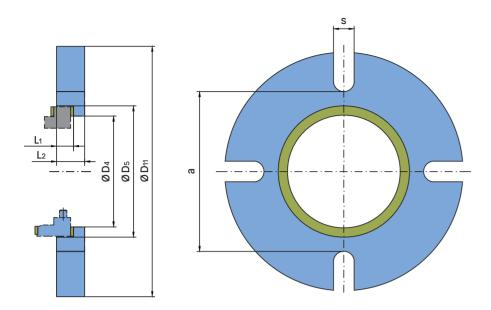
Metal:	1.4571
Flat gasket:	Klingersil® C4300
	Other materials on request!

Dimension table Ø 18 – 100 mm

Dh6	D3	D11	D6	D7	L1	L2	а	s	Dh6	D3	D11	D6	D7	L1	L2	а	s
18	53,0	100,0	27,0	33,0	9,0	19,5	55,0	12,5	48	86,0	150,0	59,0	66,0	10,0	20,5	88,0	14,7
20	53,0	100,0	29,0	35,0	9,0	19,5	55,0	12,5	50	86,0	150,0	62,0	70,0	10,5	21,0	88,0	14,7
22	53,0	100,0	31,0	37,0	9,0	19,5	55,0	12,5	53	94,0	160,0	65,0	73,0	10,5	21,0	96,0	14,7
24	58,0	105,0	33,0	39,0	9,0	19,5	60,0	12,5	55	94,0	160,0	67,0	75,0	10,5	21,0	96,0	14,7
25	58,0	105,0	34,0	40,0	9,0	19,5	60,0	12,5	60	94,0	160,0	72,0	80,0	10,5	21,0	96,0	14,7
28	61,0	110,0	37,0	43,0	9,0	19,5	63,0	12,5	63	108,0	170,0	75,0	83,0	10,5	21,0	110,0	17,5
30	61,0	110,0	39,0	45,0	9,0	19,5	63,0	12,5	65	108,0	170,0	77,0	85,0	10,5	21,0	110,0	17,5
32	66,0	120,0	42,0	48,0	9,0	19,5	68,0	12,5	70	108,0	170,0	83,0	92,0	11,5	22,0	110,0	17,5
33	66,0	120,0	42,0	48,0	9,0	19,5	68,0	12,5	75	120,0	180,0	88,0	97,0	11,5	22,0	122,0	17,5
35	66,0	120,0	44,0	50,0	9,0	19,5	68,0	12,5	80	128,0	200,0	95,0	105,0	12,0	22,5	130,0	17,5
38	78,0	130,0	49,0	56,0	10,0	20,5	80,0	14,7	85	128,0	200,0	100,0	110,0	12,0	22,5	130,0	17,5
40	78,0	130,0	51,0	58,0	10,0	20,5	80,0	14,7	90	140,0	210,0	105,0	115,0	12,0	22,5	142,0	21,5
43	80,0	140,0	54,0	61,0	10,0	20,5	82,0	14,7	95	140,0	210,0	110,0	120,0	12,0	22,5	142,0	21,5
45	80,0	140,0	56,0	63,0	10,0	20,5	82,0	14,7	100	150,0	220,0	115,0	125,0	12,0	22,5	142,0	21,5

Gland Type 501

Gland Type 510



Gland type 510

- To fit stationary part type DS7
- To fit adapter types 450 and 451

Materials

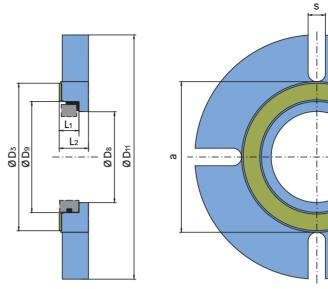
Metal: 1.4571 Flat gasket: Klingers

Klingersil® C4300 Other materials on request!

Dimension table Ø 18 – 100 mm

Dh6	D4	D5	D11	Ľ	L2	а	S
18	33,0	46,5	100,0	11,5	15,0	55,0	12,5
20	37,0	48,5	100,0	11,5	15,0	55,0	12,5
22	-	-	100,0	11,5	15,0	55,0	12,5
24	42,0	53,5	105,0	11,5	15,0	60,0	12,5
25	42,0	53,5	105,0	11,5	15,0	60,0	12,5
28	45,0	56,5	110,0	11,5	15,0	63,0	12,5
30	45,0	56,5	110,0	11,5	15,0	63,0	12,5
32	50,0	59,5	120,0	11,5	15,0	68,0	12,5
33	50,0	59,5	120,0	11,5	15,0	68,0	12,5
35	52,0	61,5	120,0	11,5	15,0	68,0	12,5
38	59,0	69,5	130,0	11,5	15,0	80,0	14,7
40	61,0	72,5	130,0	11,5	15,0	80,0	14,7
43	66,0	78,5	140,0	11,5	15,0	82,0	14,7
45	66,0	78,5	140,0	11,5	15,0	82,0	14,7

Dh6	D4	D5	D11	И	L2	а	s
48	71,0	82,5	150,0	11,5	15,0	88,0	14,7
50	71,0	82,5	150,0	11,5	15,0	88,0	14,7
53	76,0	94,5	160,0	11,5	15,0	96,0	14,7
55	76,0	94,5	160,0	11,5	15,0	96,0	14,7
60	86,0	98,5	160,0	11,5	15,0	96,0	14,7
63	88,0	104,5	170,0	11,5	15,0	110,0	17,5
65	91,0	107,5	170,0	11,5	15,0	110,0	17,5
70	92,0	111,5	170,0	11,5	15,0	110,0	17,5
75	95,0	114,5	180,0	11,5	15,0	122,0	17,5
80	99,0	116,5	200,0	11,5	15,0	130,0	17,5
85	105,0	124,5	200,0	11,5	15,0	130,0	17,5
90	111,0	130,5	210,0	11,5	15,0	142,0	21,5
95	115,0	133,5	210,0	11,5	15,0	142,0	21,5
100	124,0	143,5	220,0	11,5	15,0	142,0	21,5



Gland type 520

 \cdot To fit stationary part types DS6 and DS8

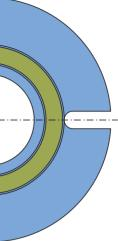
Materials

Metal:	1.4571
Flat gasket:	Klingersil® C4300
	Other materials on request!

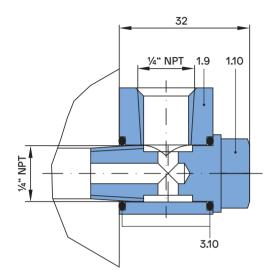
Dimension table Ø 18 – 100 mm

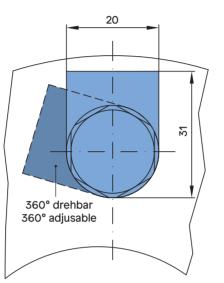
h6	D3	D9	D8	D11	и	L2	а	S
18	34,15	53,0	21,0	100,0	12,5	17,0	55,0	12,5
20	35,70	53,0	22,0	100,0	12,5	17,0	55,0	12,5
22	37,30	53,0	25,0	100,0	12,5	17,0	55,0	12,5
24	40,50	58,0	28,0	105,0	12,5	17,0	60,0	12,5
25	40,50	58,0	28,0	105,0	12,5	17,0	60,0	12,5
28	47,65	61,0	31,0	110,0	12,5	17,0	63,0	12,5
30	50,80	61,0	34,0	110,0	12,5	17,0	63,0	12,5
32	50,80	66,0	34,0	120,0	12,5	17,0	68,0	12,5
33	54,00	66,0	37,0	120,0	12,5	17,0	68,0	12,5
35	54,00	66,0	37,0	120,0	12,5	17,0	68,0	12,5
38	57,15	78,0	41,0	130,0	12,5	18,0	80,0	14,7
40	60,35	78,0	44,0	130,0	13,5	18,0	80,0	14,7
43	63,50	80,0	48,0	140,0	13,5	18,0	82,0	14,7
45	63,50	80,0	48,0	140,0	13,5	18,0	82,0	14,7

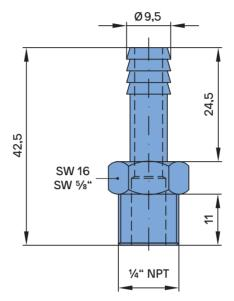
Gland Type 520



Angled connection Type 480







Angled connection type 480

- To fit all mechanical seals with 1⁄4" NPT connection
- 360° rotatable
- To fit type 481 threaded sleeve
- To fit type 482 screw-in connector

Bill of materials

Position	Beschreibung	Material
1.10	Adapter screw	1.4571
1.9	Adapter	1.4571
3.10	O-ring	FKM, EPDM, PTFE

Threaded sleeve type 481

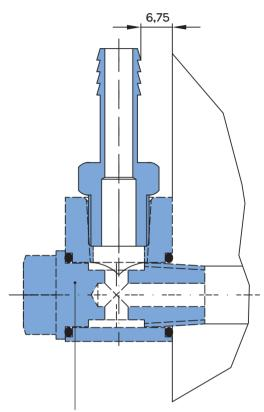
- \cdot To fit all mechanical seals with 1⁄4" NPT connection
- To fit angled connection type 480

Material

Metal:

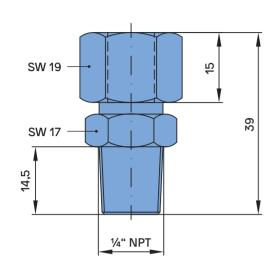
1.4408

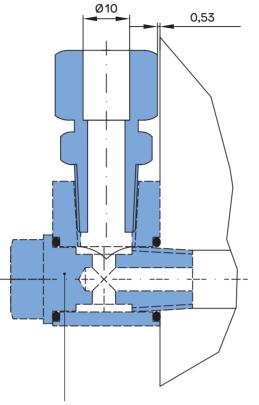
Threaded sleeve Type 481



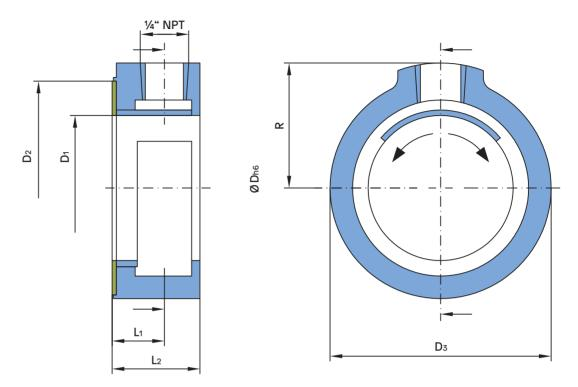
DEPAC angled connection type 480

Screw-in connector Type 482









1/4" NPT tangential flush adapter type 490

 \cdot Guarantees tangential flushing for both rotation directions of the shaft

Materials

Metal: 1.4571 Flat gasket: Klingersil® C4300 Other materials on request!

Screw-in connector type 482

 \cdot To fit all mechanical seals with 1⁄4" NPT connection

To fit angled connection type 480

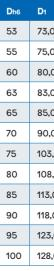
Materials

Metal:

1.4571


Dimension table Ø 24 – 100 mm

Dh6	D 1	D2	D3	R	Li	L2
24	45,0	58,0	60,0	38,0	13	21
25	45,0	58,0	60,0	38,0	13	21
28	48,0	58,0	60,0	38,0	13	21
30	50,0	65,0	67,0	42,0	13	21
32	51,0	65,0	67,0	42,0	13	21
33	51,0	65,0	67,0	42,0	13	21
35	55,0	65,0	67,0	42,0	13	21
38	58,0	73,0	75,0	44,0	13	21
40	60,0	73,0	75,0	44,0	13	21
43	63,0	80,0	82,0	49,0	13	21
45	65,0	80,0	82,0	49,0	13	21
48	68,0	80,0	82,0	49,0	13	21
50	70,0	80,0	82,0	49,0	13	21



Flush adapter Type 490

D2	D3	R	Li	L2
90,0	92,0	53,0	13	21
90,0	92,0	53,0	13	21
98,0	100,0	57,0	13	21
98,0	100,0	57,0	13	21
98,0	100,0	57,0	13	21
110,0	112,0	59,0	13	21
126,0	128,0	64,0	13	21
131,0	133,0	66,5	13	21
136,0	138,0	69,0	13	21
141,0	143,0	71,5	13	21
146,0	148,0	74,0	13	21
151,0	153,0	76,5	13	21
	90,0 90,0 98,0 98,0 110,0 126,0 131,0 136,0 141,0	90,0 92,0 90,0 92,0 98,0 100,0 98,0 100,0 98,0 100,0 98,0 100,0 98,0 100,0 98,0 100,0 141,0 143,0 146,0 148,0	90,0 92,0 53,0 90,0 92,0 53,0 98,0 100,0 57,0 98,0 100,0 57,0 98,0 100,0 57,0 98,0 100,0 57,0 98,0 100,0 57,0 98,0 100,0 57,0 110,0 112,0 59,0 126,0 128,0 64,0 131,0 133,0 66,5 136,0 138,0 69,0 141,0 143,0 71,5 146,0 148,0 74,0	90,0 92,0 53,0 13 90,0 92,0 53,0 13 98,0 100,0 57,0 13 98,0 100,0 57,0 13 98,0 100,0 57,0 13 98,0 100,0 57,0 13 98,0 100,0 57,0 13 140,0 112,0 59,0 13 126,0 128,0 64,0 13 131,0 133,0 66,5 13 136,0 138,0 69,0 13 141,0 143,0 71,5 13





Mechanical seals Packings Hydraulic seals Workshop Comtec

DEPAC Anstalt Wirtschaftspark 44, FL-9492 Eschen T +423 373 9700, F +423 373 9719 office@depac-fl.com, www.depac.at

Your authorized DEPAC dealer:

B20 0836